

# My Learning My Future

#### Where can studying Science take you?

Highlighting the relevance of Science to future careers and opportunities



# **Why Science matters**

Have you ever considered where studying Science can take you?

Today, we'll be exploring some of the career opportunities that are available to you, as well as the various pathways you can take to get there. What pathways can you take with this subject?

> What careers can you think of that use Science?

Why is Science an important subject? Why Science is for me - STEM Learning What do you think these roles involve (daily task, etc.)?

*≝***CAREERS** &

**ENTERPRISE** 

COMPANY

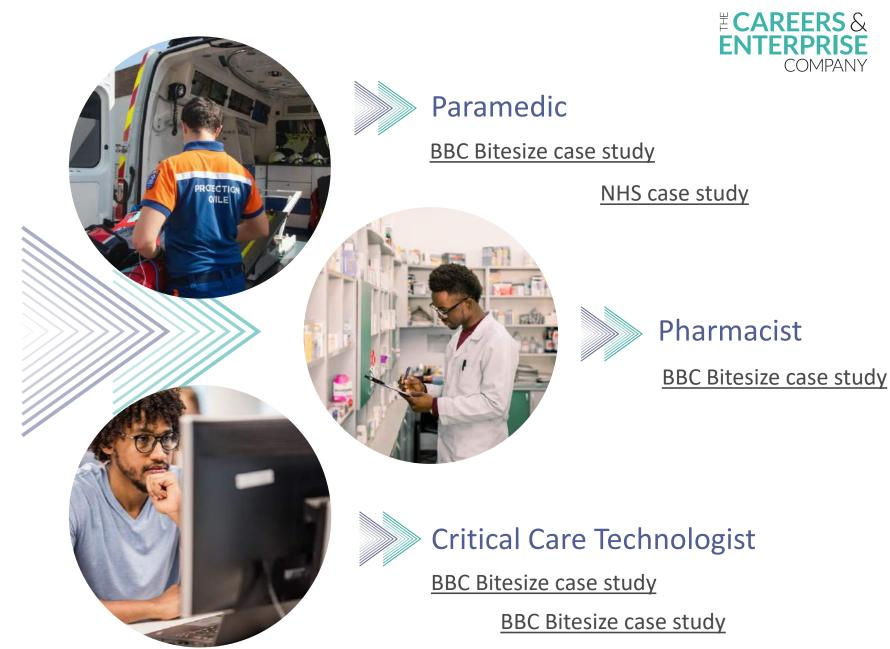
What skills do you think you might need for these roles?



Explore a career as a...

Here are some example roles and careers linked to

<u>Science</u>



BBC Bitesize case study



Explore a career as a...

Here are some example roles and careers linked to

**Science** 





# **Discover more about the role**

Explore careers using <u>National Careers Service</u> and find out about what jobs involve and how they are right for you

#### Includes:

- Average salary
- Typical hours
- Work patterns
- Pathways/How to become
- Essential Skills
- Daily tasks
- Career path and progression
- Current opportunities

#### **Research Ideas:**

ParamedicPharmacistCritical Care TechnologistResearch ScientistMental Health NurseEcologist



#### National Careers Service

We provide information, advice and guidance to help you make decisions on learning, training and work.

This service is available to people who live in England.

Skills assessment	Explore careers	Find a course
Learn more about your skills and match them to potential new careers.	Choose from over 800 career profiles to discover what each job involves.	Look for online learning opportunities and training courses local to you.
Assess your skills	Search job profiles	Look for courses
	Careers advice	
Making career choices	Getting a job	Progressing your career
Whether starting your career, changing job or if you have been affected by COVID-19, understand and make the right choice for you.	Be successful in the recruitment process with tips on great CVs, interviews and graduate scheme applications.	Move up in your career by developing new skills. Find opportunities like volunteering and online learning.
About us	Speak to a careers adviser	Follow us
The National Careers Service can	Wherever you are in your decision-	y Twitter
help you with your career, learning and training choices. Find out more	making, you can call us on 0800 100 900 or use webchat.	f Facebook
about the different ways we can		in LinkedIn
support you.		





# Why not teach Science?

Start in the classroom, where you go from there is up to you. Bring your passion for your subject, keep learning, and pass your knowledge onto others

- No two days are the same and neither are the pupils
- Once qualified you can teach throughout your life
- You could teach abroad

# Why is STEM important?

- It boosts essential skills such as problem solving and curiosity
- It helps you see and understand the wider world around you
- It helps young people become future entrepreneurs



- Progress your career into leadership and management
- Bring your outside interests into the classroom and your subject







	A minimum GCSE Grade 4 or above in English a	eacher there are a few essential things that y nd maths (plus science if you want to teach p ivalent qualification	
•	•	V	<b>_</b>
A level	T Level	Vocational/Technical Qualification	Apprenticeship
levels are 2 years of study	T Levels are nationally recognised, technical qualifications for 16–19-year- olds. Designed by leading employers, one T Level is equivalent in size to 3 A levels	These include BTEC, Applied General Qualifications (AGQ) and Vocational Technical Qualifications (VTQ) – all at Level 3	Apprenticeships are jobs which combine practical work and study. Intermediate is Level 2, Advanced is Level 3
↓ I I I I I I I I I I I I I I I I I I I			
Degree	Level 4/5 qu	ualifications	Higher apprenticeships
omplete a degree course is possible to get QTS as part of an	Complete a L4/5 course and top up to a degree – L4/5 includes Certificate of HE, Diploma of HE, Higher Technical Qualification (HTQ), HNC, HND and Foundation degrees		Higher level apprenticeship (foundation degree / Level 5)
idergraduate degree, for example:			Degree apprenticeships
Bachelor of Arts (BA) with QTS Bachelor of Education (BEd) with QTS Bachelor of Science (BSc) with QTS	Top up to a degree (Level 6) in a year of full-tir	ne study	Degree apprenticeship (Level 6-7). There is a Level 6 Teaching apprenticeship programme
<b>↓</b>			•





- Pick a topic in Science you think you would like to try and teach
- Agree your choice of topic with your teacher and the length of session (and with which group) (It may be the perfect opportunity to try this with a younger class lower down the school, or as a transition activity for Y6)
- Plan a short activity to cover the topic in a way you feel will be engaging and memorable for your peers as part of a lesson starter, main activity or plenary

#### Consider:

- What are you trying to achieve (teach)? Be clear what information you intend to impart
- How will you make it fun? How will you make it 'stick'? How long will this take?
- What type of activity will you plan for? (written/practical)
- How will you know others have learned it?
- How will you make sure everyone is stretched and challenged?
- What will the end-product be?

Once you have checked it with your teacher, try the lesson with a small group (as agreed by your teacher) Try and get feedback during and after the session from those in the lessons and from the teacher

#### After, consider:

- What you enjoyed about the experience
- Whether this is something, with training, you would enjoy
- How you felt when others learned from you



How to become a zero waste shop owner: Lydia's story - BBC Bitesize

My Learning

**My Future** 

Careers ideas and information - Science

- How to become a StreetDoctorIntern: Khadija's story
  - How to become an Executive Assistant: Emily's story

BBC Bitesize <u>https://www.bbc.co.uk/bit</u> <u>esize/articles/zhst2sg</u>



Arboricultural Officer | Explore careers | National Careers Service

Data Analyst/Statistician | Explore careers | National Careers Service

Garment Technologist | Explore careers | National Careers Service



https://nationalcareers.ser vice.gov.uk/explore-careers







# **MYPATH Job of the week (Science)**











# **MYPATH Science:** <u>Why bother?</u>

**Biology**:

**Cell Biology** 

**Organisation** 

**Infection and Response** 

**Bioenergetics** 

**Homeostasis** 

Inheritance, Variation <u>& Evolution</u>

**Ecology** 

**Photosynthesis** 

## **Chemistry:**

**Atomic Structure** 

**Bonding Structure and the Properties of Matter** 

**Quantitative Chemistry** 

**Chemistry of the Atmosphere** 

**Energy Changes** 

**Organic Chemistry** 

**Chemical Analysis** 

**Chemical Changes** 

The Periodic Table

#### **Resources**



Energy Electricity Particle Model Atomic Structure Forces Waves Magnetism and Electromagnetism

Please be aware MYPATH may add new videos so keep checking <u>here</u> for additions





# Science careers in a changing world: How can I future-proof my career pathway?

The world will be changing drastically in the next few years to cope with the impacts of climate change and nature loss, and the need to lower greenhouse gas emissions and unsustainable practices. How might this steer your choice of career path using your Science skills?



Sustainability means meeting our own needs without compromising the ability of future generations to meet their own needs. (UN definition)





S Park Founders4Schools



# Science careers in a changing world



Careers in Agriculture



Climate Scientist



**Conservation Programme Manager** 



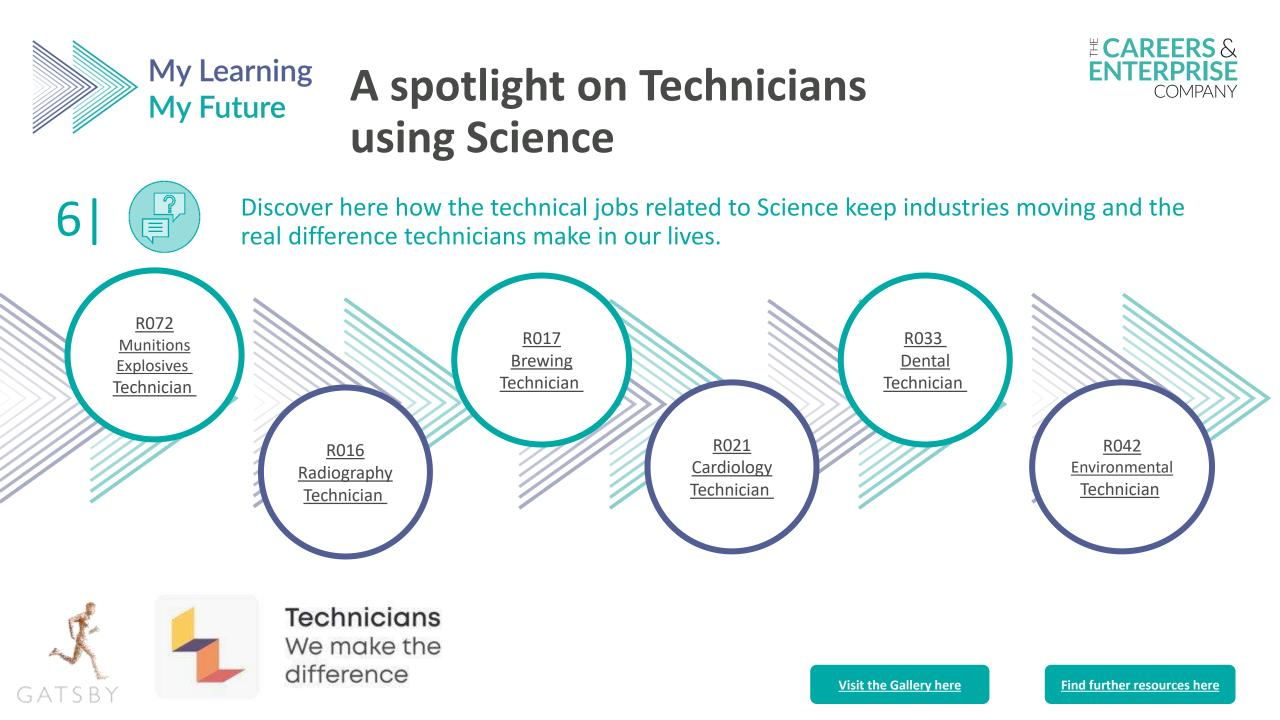


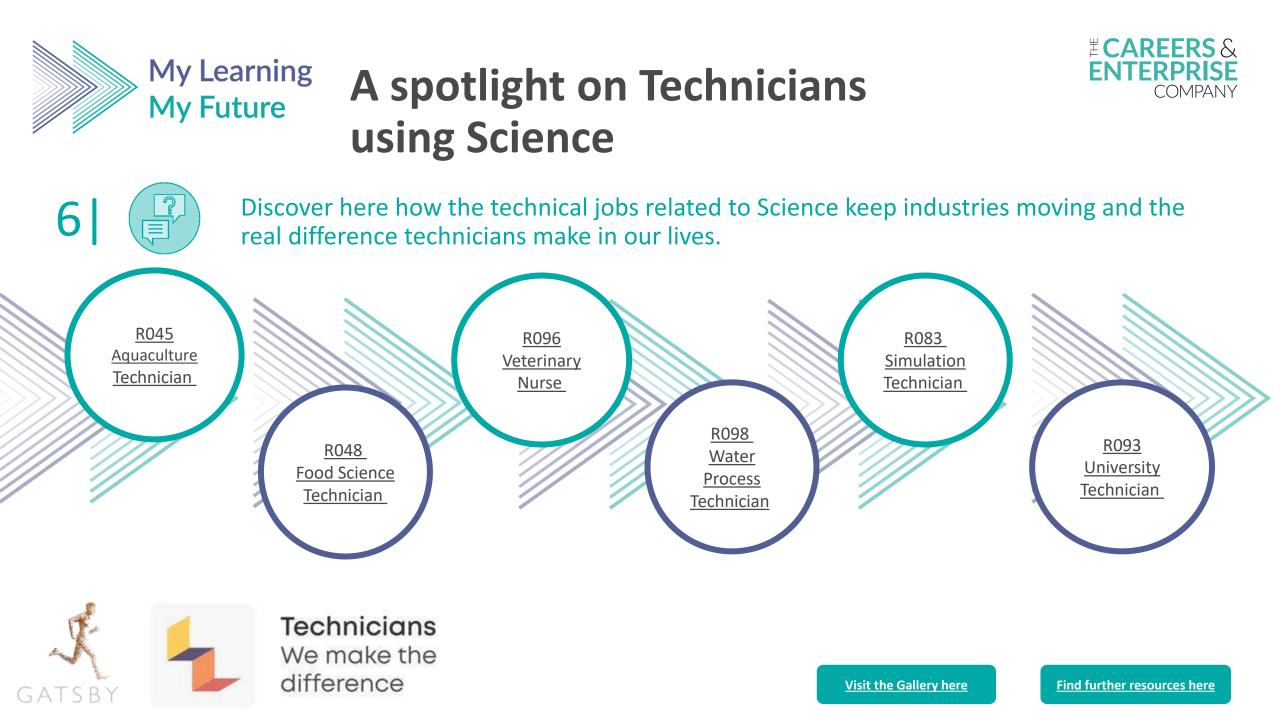
**/illiers Park** Founders4Schools

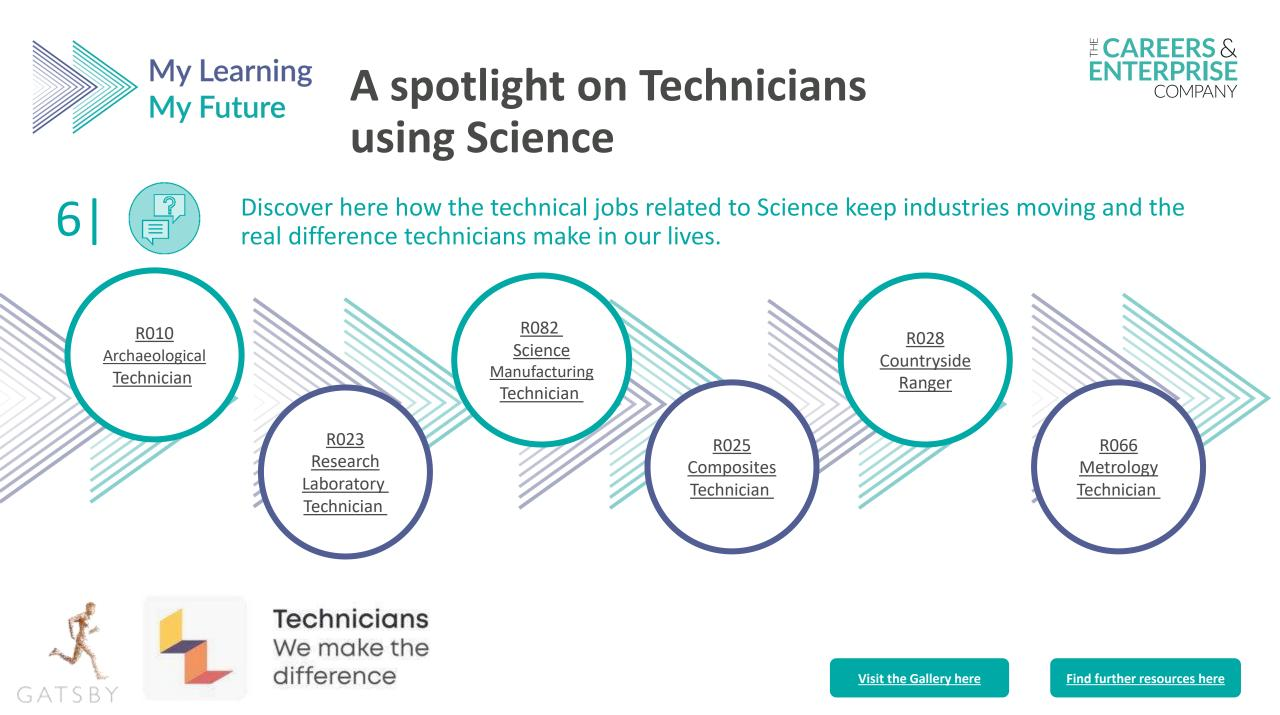


Every career can be sustainable 1. Use your skills and passion for sustainability to help businesses adapt 2. Work for a company with sustainable values 3. Innovate for a sustainable future













*≝***CAREERS** &

**ENTERPRISE** 

COMPANY

# 7 Science Pathways









# 7 Combine Study and Work

### Apprenticeships

- Nuclear Scientist
- Laboratory Scientist
- Vet Technician
- Therapeutic Radiographer
- Forensic Practitioner

Find more >

- Pharmacy Technician
- Environmental Health Practitioner
- Dental Technician
- Conservation Officer

#### T Levels

T Levels | National Careers Service Education and Childcare

- T Levels | Health
- T Levels | Healthcare Science
- T Levels | Science
- T Levels | Agriculture, Land Management and Production
- T Levels | Animal Care and Management

#### VTQs

Vocational Technical Qualifications (VTQs) | National Careers Service

- Applied Science
- Health and Social Care







# 7 | Study Pathways

## **HTQs (Higher Technical Qualifications)**

Higher technical qualifications (HTQs) | National Careers Service

#### You might find courses in:

• Sport and Exercise Science

• Dental Hygiene

• Agriculture

- Environmental Conservation Management
- Applied Science (Forensic Science)
- Applied Biosciences
- Animal Studies/ Management Biomedical Science



## A levels

A levels | National Careers Service

#### You might find courses in:

- Science (Biology, Chemistry, Physics)
- Applied General Science
- Statistics
- Environmental Science

#### **Higher education**

<u>Higher education | National Careers Service</u> You can explore undergraduate courses in Science

#### You might find courses in:

- Molecular Science
- Animal Science
- Sensory Science
- Research Science
- Science, Engineering and Production





# Supported internships with an education, health and care plan

Supported internships | National Careers Service

Watch Saul's story

you might read about:

- Access to Work Funding (if you have a disability or health condition)
- Preparing for Adulthood
- <u>Talking Futures</u> (A parents' toolkit for career conversations)





#### **School leaver schemes**

School leaver schemes | National Careers Service

#### You might read about:

- How to fill in an application form
- How to write a CV
- Interview help
- Progressing your career (Careers Advice from NCS)







# 7 University League Tables

#### See at a glance the university ranking for various Sciences

Rankings Rankings (the completeuniversityguide.co.uk

**Biological Sciences** 

**Biomedical Sciences** 

#### Filter by:

- Overall score
- Entry standards
- Student satisfaction
- Research quality
- Research intensity
- Graduate prospects







**Discover Uni** 

Have you ever considered if higher education is right for you? 1.Go to https://discoveruni.gov.uk/

#### 2. Search for a course or subject

(You should get a page of search results, you can filter these by university or college, whether you want to study full or part time or perhaps you want to see that courses are near you)

Once you have had a look at a few different courses and subjects now it is time to compare some side by side

**3. Check out this video which shows you how to use our comparison tool** <u>https://youtu.be/dBFzCQgTp8I</u> - Pick 5 courses and add these as a saved course and then you can compare

#### 4. Once you have your chosen five side by side, try to answer the following questions:

- a. What kinds of qualifications do students on the course have when they start the course?
- b. How many have a placement year?
- c. How many courses let you study abroad?
- d. Which has the highest student satisfaction rating? How do you know this?
- e. What kinds of job do graduates from this course go on to?
- f. Which course has the highest salary after three years? (higher/lower than national average)
- g. Choose your favourite course and explain why you chose this course over the others?







# **Discover Uni**

Have you ever considered if higher education is right for you? **1.Go to** <u>https://discoveruni.gov.uk/</u>

#### 2. Search for a course or subject

(You should get a page of search results, you can filter these by university or college, whether you want to study full or part time or perhaps you want to see that courses are near you)

Once you have had a look at a few different courses and subjects now it is time to compare some side by side

**3.** Check out this video which shows you how to use our comparison tool <u>https://youtu.be/dBFzCQgTp8I</u> - Pick 5 courses and add these as a saved course and then you can compare

#### 4. Once you have your chosen five side by side, try to answer the following questions:

Is the data I am looking at for a course or a subject?

- a. What year, or years, does the data relate to?
- b. How many students or graduates is this data based on?
- c. Does the data represent all the students on the course or subject area?
- d. Does the data include people like me?
- e. What factors might impact the data?



In 10 years time...



Job in 10 years time (related to Science):

What GCSEs helped you get this job:

What KS5 Pathways choice did you make and what did you study:

Apprenticeship T level

A Level

other L3 equivalent

Post 18 pathways choices did you make: explain:

Study & Work

Study

Work

**Essential skills used in the job:** 

**Progression route:** 

My Learning My Future		Subject chosen (related to Science	e):	ECAREERS & ENTERPRISE COMPANY
210	Local college options:	Local apprenticeships options:	Other option 	s:
		The pros and cons of these options fo	or me:	
My local options	Pro:	)s: 	Cons:	111
	Cost Travel Convenienc Aspirations		cplain:	







# Prepare a 3 - 5 minute talk to share with a small group on any role that interests you related to Science



#### What's the role



Where do you need to go to carry out the role



Where has the interest come from



What do you need to do to become one



Where can you go to study and what level of study



What's the chances of getting this role



Who do you look up to in this role



What might a typical day look like





My career path....







# 8 **Essential Skills**

#### Here are three key skills needed for a career that uses

**Science** 



The use strat setb goal

The tang devi to ac



The solu or cl

NING	SPEAKING	Salem Solution	GREATIVITZ	AT THE POSITE	HING HIGH	STOR BALLS	COMPA	•

Skills Builder

PARTNERSHIP

*≝***CAREERS** &

ENTERF

	Video	Skills Builder Resource KS3	Skills Builder Resource KS4	Skills Builder Resource Post 16
e ability to tactics and ategies to overcome backs and achieve Ils	<u>Watch</u> <u>here</u>	Short Lesson Staying Positive St ep 6-8	<u>Short Lesson</u> <u>Staying Positive</u> <u>Step 8-10</u>	Short Lesson Staying Positiv e Step 10-12
e ability to set clear, gible goals and vise a robust route achieving them	<u>Watch</u> <u>here</u>	<u>Short Lesson</u> <u>Aiming High Step</u> <u>6-8</u>	<u>Short Lesson</u> <u>Aiming High Step 8-</u> <u>10</u>	<u>Short Lesson</u> <u>Aiming High</u> <u>Step 10-12</u>
e ability to find a ution to a situation challenge	<u>Watch</u> <u>here</u>	<u>Short Lesson Problem</u> Solving Step 6-8	<u>Short Lesson Problem</u> Solving Step 8-10	<u>Short Lesson</u> <u>Problem Solving</u> <u>Step 10-12</u>





	Staying Positive	I can do this
Step 6	I keep trying when something goes wrong and encourage others to keep trying too	
Step 7	I look for opportunities in difficult situations	
Step 8	I look for opportunities in difficult situations, and share these with others	
Step 9	I look for opportunities in difficult situations, and adapt plans to use the opportunities	
Step 10	I look for opportunities in difficult situations, and create new plans to use the opportunities	
Step 11	I identify risks and gains in opportunities	
Step 12	I identify risks and gains in opportunities, and make plans to manage them	

My Strength (s)

My area (s) of Development







	Aiming High	
Step 6	I set goals informed by an understanding of what is needed	
Step 7	I set goals, ordering the prioritising tasks to achieve them	
Step 8	I set goals and secure the right resources to achieve them	
Step 9	I set goals and plan to involve others in the best way	
Step 10	I create plans that are informed by my skill set and that of others	
Step 11	I create plans that include clear targets to make progress tangible	
Step 12	I create plans that are informed by external views, including constructive criticism	

My Strength (s)

My area (s) of Development

Skills Builder Partnership *≚***CAREERS** &

**ENTERPRISE** 

COMPANY






	Problem Solving			Tick which apply
Step 6	I explore complex problems by identifying w	hen the	re are no simple technical solutions	
Step 7	I explore complex problems by building my understanding through research			
Step 8	I explore complex problems by analysing the	causes	and effects	
Step 9	I create solutions for complex problems by g	enerati	ng a range of options	
Step 10	I create solutions for complex problems by e of options	valuatir	ng the positive and negative effects of a range	
Step 11	I analyse complex problems by logical reasor	ning		
Step 12	I analyse complex problems by creating and	testing	hypotheses	
	My Strength (s)		My area (s) of Development	





# Homework



Research and Development Manager	
	X
Forensic Scientist	4
/	
Ecologist	(
5	
•/	
1	
Chemical Engineer	
Chemical Engineer	

Explore careers Find out what a job involves and if it's right for you.

*≝* **CAREERS** &

**ENTERPRISE** 

COMPANY

Use the National Careers Service Explore careers tool to research for this homework

Explore here



# **<sup>⊭</sup>CAREERS** & **ENTERPRISE** COMPANY

